Emery

Easy Deluxe Function 😒

This dual motion sleeper function features arm-to-arm bed orientation, under-seat storage, perfect in narrow spaces





Stock Options

Upholstery & Legs



Grade A Fun 481 Fabric



Grade A Rene 01



Fabric



Grade A Fun 496 Fabric

Grade A Rene 04

Fabric

Chrome

Leg 217/6

W 3.25 x H 2.25

Configurations

Shown above as EMER-DED-FUN/496-217/6-CR

Full XL Sleeper Sofa

Available with any selection of Stock Options.

+ ADD-ON



Decoration Cushion

Add style and comfort with our Decoration Cushions, mix or match upholstery.



Pair it with Track

Choose a recliner to add additional non-sleeper seats to your home.

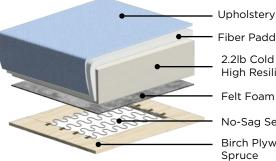
Universal Headrest

Add additional head support with one of our matching style Universal Headrests.

Mattress Protector

A Mattress Protector adds a layer of comfort to your sleeper, for both the body and the mind.

Frame & Comfort Construction



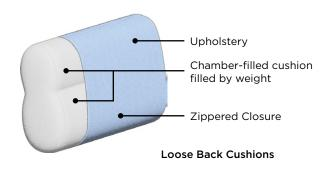
Fiber Padding

2.2lb Cold Cured Medium **High Resilience Foam**

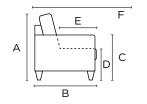
Felt Foam Protection

No-Sag Seat Suspension

Birch Plywood/Nordic Spruce



Explore more at www.luonto.com



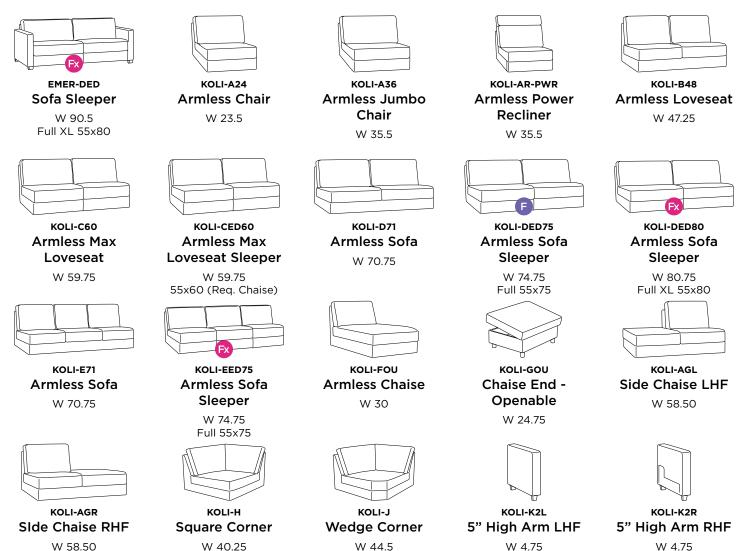
General Measures*

A 35 **B** 40 C 25.5 **D** 17.75 **E** 22.75 **F** 59.75 Mattress Thickness 5 Total Depth Open 58.25

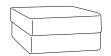
Made To Order Modules

Reference the below modules to select and configure a custom order. Remember to build from left to right. Always select two arms, the rest is up to you.

Leg Requirements : 104/6, 217/6



W 58.50



KOLI-QO Ottoman -Openable W 23.5x35.5

*All product measures are in US customary/inches

W 44.5

W 4.75

W 4.75

Luonto Furniture | Made to Order Collection