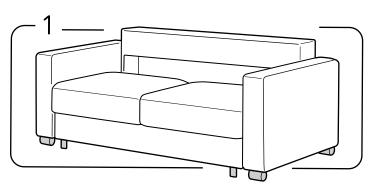
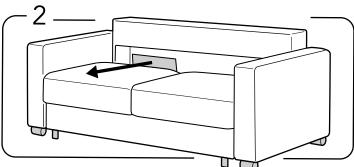
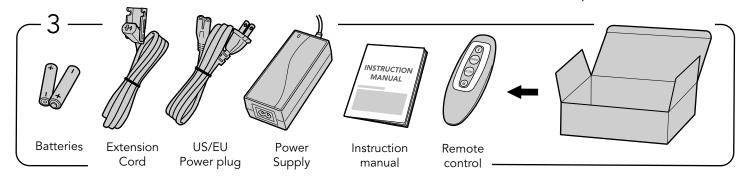
## **LUONTO**<sup>®</sup> LEVEL ASSEMBLY WITH POWER



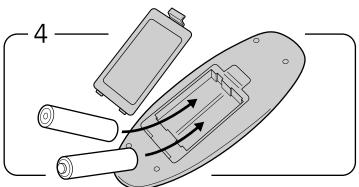


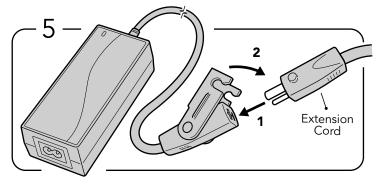
Put the Machanism/Sofa fram to the clean and **level floor**.

There should be a padded envelope inside of the sofa frame containing all of the loose electrical components.



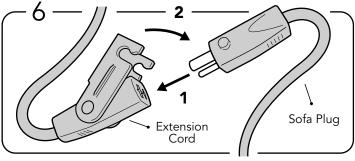
## **Check Electrical Components**



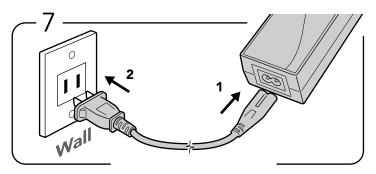


Insert batteries (provided) into remote control in the direction pictured on the remote.

Plug the extension cord in to the Power Supply Box.



Locate the plug from under the sofa and connect to the Power Supply Box.



1- Connect the Wall Plug to the Power Supply.2- Plug the Power Supply Box in the wall.