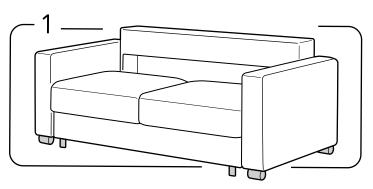
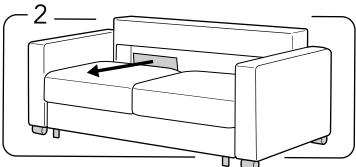
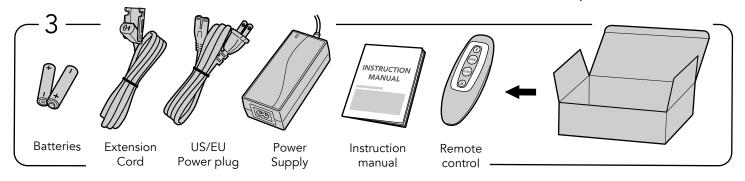
## **LUONTO**<sup>®</sup> LEVEL ASSEMBLY WITH POWER



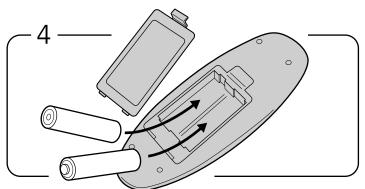


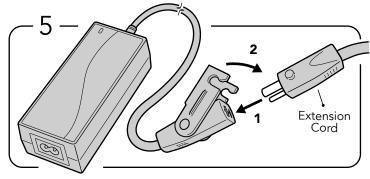
Put the Machanism/Sofa fram to the clean and **level floor**.

There should be a padded envelope inside of the sofa frame containing all of the loose electrical components.



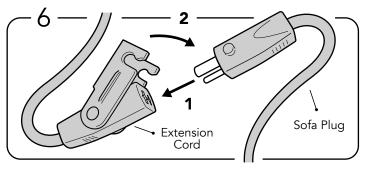
## **Check Electrical Components**





Insert batteries (provided) into remote control in the direction pictured on the remote.

Plug the extension cord in to the Power Supply Box.



7 Vall

Locate the plug from under the sofa and connect to the Power Supply Box.

1- Connect the Wall Plug to the Power Supply.2- Plug the Power Supply Box in the wall.