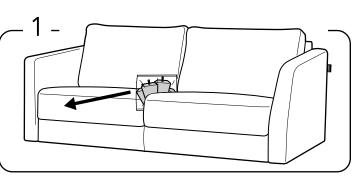
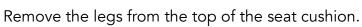


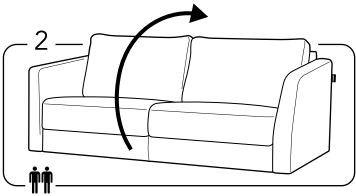
ATTENTION!

The Legs for your Luonto Sofa are secured to the top of the seat cushion or beneath the seat cushion (in the no-sag springs) depending on the sofa or leg style.

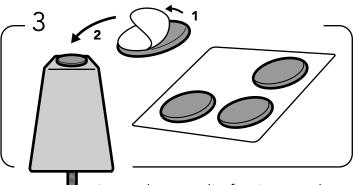




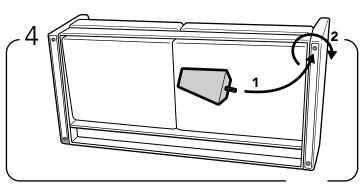




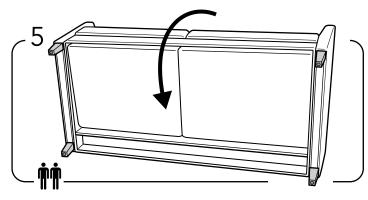
Turn the sofa to the backside.




Insert the non slip furniture pads.



Mount them in place by twisting each clock-wise into the pre-drilled holes in each of the four.



Carefully, turn the sofa upright and ensure each of the legs are installed properly.



This is how the final product should look like.

